



For product specifications, materials and colours, please refer to the details inside

16,9"

Cylindrical pole in S235 steel diameter 102mm, suitable for supporting CYL STREET lighting fixtures (see dedicated technical data sheet).

Technical data

Product code: **CS4**

rev. 2023.09

GMR ENLIGHTS

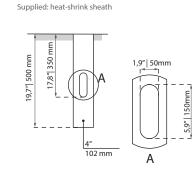


MATERIALS

Pole: Steel S235 - Hot Galvanized | UNI EN 10219 - EN1461

Weight: Flange 32 Kg

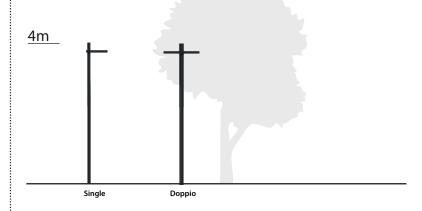


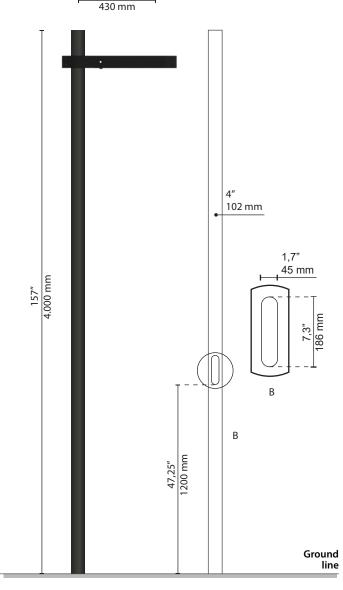


T Foundation

AVAILABLE BRACKETS

(*)The position of the modules follows the lighting project for height and orientation





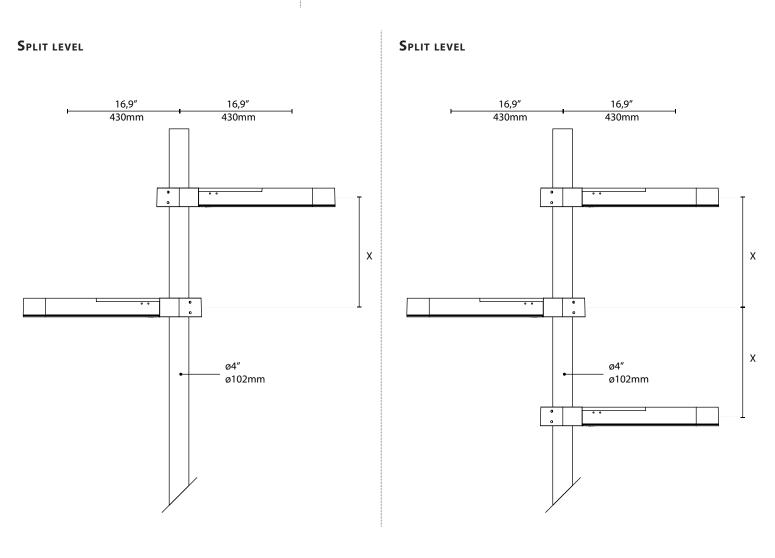
Guide to compositions



rev. 2023.09

(*)The position of the modules follows the lighting project for height and orientation

16,9" 430mm 16,9" 430mm 430mm 430mm 430mm 430mm



Technical data



ACCESSIBILITY

OPTICAL TECHNOLOGY



Openable

Openable fixture with basic tools Replaceable internal components using basic tools.



Reflexa

Refracting optical system consist of single-chip LED, aluminium reflector extra-pure with silver PDV treatment and extra clear tempered glass.



26.2 665mm



Scale: 1:10

Max. weight

CXS

6 Kg

Lateral: 0,01 m² |Plan: 0,11 m²

STANDARD

EN 60598-1, EN 60598-2-3, EN 62471, EN 55015, EN 61547, EN 61000-3-2, EN 61000-3-3

CONFORMITY | PROTECTION

Conformity

€K05 (€

Insulation classes





Salt spray test



Protection classes





Vibration test passed

IEC 60068-2-6



rev. 2023.09

Photobiological safety



PLUS











IPEA MIN

LIGHTING FIXTURE FEATURES

General features

220-240V | 50/60Hz | tolerance +/-10% Power source: Current supply: 350 mA | 525 mA | 700 mA | 1050 mA $(P_{max} = 83W)$ Power Factor | THD: ≥0.95 | <10 % (At full load) > 100.000 h | L90B10 Expected life (Ta=25°): Operational temperature (Ta): $T_{min} = -40$ °C $T_{max} = +50^{\circ}C |700 \text{ mA}$ +40°C |1050 mA Storage temperature: -40°C/+80°C

Overcharge protection: Main surge immunity up to 10kV

Standard functions: Current fixed |Virtual midnight |CLO

Materials

Lighting fixture: Powder coated Die cast aluminium | EN1706 Optical system: Aluminium reflector, 99.7% oxidised and polished purity

Screen: Screen-printed ultraclear tempered glass | Th. 4mm Gaskets: Removable silicon Cable gland: Polyamide PA66 | PG16 | Ø 14mm MAX | IP 66 AISI 304 stainless steel Screws and bolts: Fixture color: GMR dark Silkscreen color: **RAL 9005**

LED FEATURES

LED data 4.000 K - 700mA: 340 lm/LED | 180 lm/W | 25°C [Tj] | ≤ 3 step MacAdam Color temperature: 3.000 K | 4.000 K | CRI ≥ 70

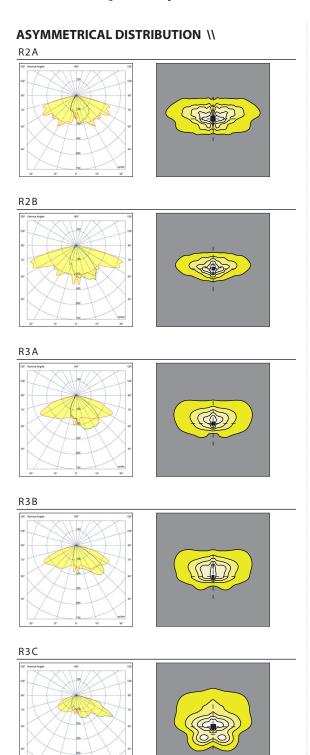
OPTIONAL

SPD with warning LED CLASS 1 | CLASS 2 12kV Additional surge protector device standard: Additional surge protector SPD with warning LED CLASS 1 | CLASS 2 12kV+ device SPD 400: permanent overvoltage protection higher than 270Vac **Electrical optional:** 0,5 m power cable with 2-3 or 4-5 core connector **Optional functions:** DALI2 | D4i| Presence sensor Connectors and sockets: NM (Nema Socket) | ZS (Lumawise Zhaga Socket)

Available optical system



rev. 2023.09









R3A



Photometric data | LED modules nominal data

rev. 2023.09

The LED modules nominal data refers only to the LED light sources in a standard version, with 4000 K color temperature, color rendering index CRI 70 min. and a junction temperature tj of 25°C. The LED nominal data are extrapolated from the manufacturer documentations.

LED code		(•) I [mA]	Luminous flux [lm]	Power [W]	Efficiency [lm/W]
		350	2377	11,9	199
RF03		525	3374	18,2	193
III 03		700	4282	24,7	184
		1050	5850	38,0	163
		350	4667	23,6	205
DE06	RF06	525	6622	36,2	194
Kroo		700	8402	49,1	181
		1050	11473	75,6	162



Photometric data | Lighting fixture measured data

rev. 2023.09

The lighting fixture measured data refers to GMR ENLIGHTS products in a standard version, with 4000 K color temperature, optica type R3A and an ambient temperature ta of 25 °C.

GMR ENLIGHTS offers the possibility of driving the device with custom currents (•).

Feature availability is subject to configurations. To obtain luminous fluxes and efficiencies of the lighting fixture in case of optic type and/or color temperature and/or color rendering index different from the standard use the conversion factors shown in the tables.

Order code: CSTCST	_RFxx	(•) I [mA]	Luminous flux [lm]	Power [W]	Efficiency [lm/W]
		350	2234	15,0	149
RF03	(525	3171	21,5	147
		700	4024	28,5	141
		1050	5497	42,5	129
	•	350	4385	28,0	157
RF06		525	6223	40,5	154
		700	7896	55,0	144
	1050	10781	83,0	130	

OPTIC CONVERSION FACTOR LUMINOUS FLUX

/pe Flux multiplier	
0,99	
0,98	
3C 1,00	
	0,99

TK CONVERSION FACTOR LUMINOUS FLUX

Tk [K]	Flux multiplier		
3.000	0,94		
5.700	1,01		

CRI CONVERSION FACTOR LUMINOUS FLUX

CRI (color render		Flux multiplier		
	70	1,00		
	80	0,93		

^(*) See pag: Available optical system, to check the optic type availability. (**) See pag: Technical data, to check the colour temperatureb availability.



Functions

Standard functionality

Fixed current

During production, the light fixture is pre-set with a fixed current amongst the standard settings that appear in the tables on page 3. Upon customer's request, it is also possible to set a specific current (custom setting).

Virtual Midnight | Automatic dimming

The driver is programmed to automatically dim the light output according to the time. As required by regulations, the maximum output is set during initial hours and towards the end of the light fixture's operating time interval. During these hours there is statistically more traffic. The light output is then dimmed during the central hours of the operating time interval. This management is achievable through a self-learning process of the device, that establishes the centre point of the time interval. This moment is called "virtual midnight" and it is the point that the dimming profile refers to in order to know when to reduce the light output. We can manage up to 8hrs of programming that evolve around the virtual midnight and up to 5 steps of dimming. This way the light output will adjust automatically, adapting throughout the year to the duration of the nighttime, by referring to the pre-set parameters based on the centre point of the operating time interval.

CLO Constant Lumen Outpu

LEDs over time are inevitably subject to performance depreciation. This light reduction may be compensated by gradually increasing the LED's current during its lifespan, this corresponds to a gradual increase of lumen output proportional to the amount that is naturally depreciated.

On request functionality

DALI2 Control and monitoring system

On request, the fixture can be fitted with a DALI2 communication interface. This protocol allows it to be monitored and controlled remotely through use of Dali control buses.

D4i

On request, the fixture can be equipped with a D4i certified power supply. This is the ideal solution for wireless sensors and/or controls. This system was developed to integrate various systems to address smart city requirements. Included is DALI2 protocol + auxiliary power (AUX) to supply power to devices and sensors. This system is usually required when using a Zhaga Lumawise socket.

LINESWITCH

This functionality by using an extra wire within the streetlight's power line, allows to dimmer to a pre-set level. For example, a centralised timer can change this value from 100% to 50%, and vice versa.

AMPDIM

This feature allows dimming using the power line controlled by an upstream flow regulator. For this feature, the flow controller must use amplitude modulation (AM).

NEMA | Nema Socket (7 PIN)

The Nema Socket is a 7 PIN connector/socket with IP66 rating, that is fitted on the fixture to make it interfaceable with various ANSI C136 compliant devices and remote-control gear.

These devices can be installed during or after installation of the light fixtures. The NEMA socket can provide power interruption and is interfaceable with DALI buses and/or 1-10V dimming. It is compatible with point-to-point node connection, and twilight sensors ect.

ZHAGA Lumawise Zhaga Socket (4 PIN)

The Lumawise Zhaga socket is a small and compact 4 Pin connector/socket, that is fits ideally with the design of GMR ENLIGHTS fixtures. With ZHAGA Lumawise sockets it is possible install the devices, sensors, ZHAGA remote controls during or after installation of the light fixtures. This socket is usually required in conjunction with the DALI Sensor feature, which involves a DALI2/D4i communication protocol in addition to 12/24V auxiliary port to supply power to the sensors. It is compatible with point-to-point wireless control solutions and SMART CITY applications to control and monitor the public lighting infrastructure.

PRESENCE SENSOR

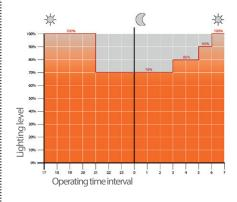
The product can be equipped with a presence sensor type zhaga book 18 in the lower part of the luminaire. In this case the lighting body is provided with Zhaga socket and Driver D4I. It is very important to carefully evaluate the installation context (height and underlying area) according to the sensing diagram of the device.

Third-party remote control

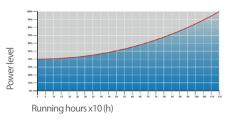
GMR ENLIGHTS fixtures are compatible with most third-party remote controls, powerline communication systems, wired systems (buses) and wireless systems.

Example of 4-step adjustment with virtual midnight


rev. 2023.09




CLO Light Flow Compensation



7 Pin Nema Socket 7 (A) and IP66 shorting cap (B)



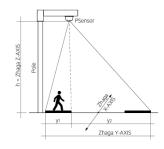
4 Pin Lumawise Zhaga Socket (C) and IP66 cap (D)



Installation example of Lumawise Zhaga



Installation example of presence sensor



Protection cycles

Protection cycles

GMR ENLIGHTS works with cast iron, steel and aluminum. The materials are selected and processed to maximize performance and quality.

Protection of galvanized steel surfaces for poles

The protection of galvanized steel elements is achieved by following steps:

- Micro sandblasting;
- First epoxy layer application followed by:

Wilting > Drying > Cooling;

Acrylic glaze layer application followed by:

Wilting > Drying > Cooling;

• Packing at least after 24-hour-drying at room temperature.

Protection of galvanized steel surfaces for brackets and pastorals

The protection of the galvanized steel elements is achieved thanks to:

- Micro sandblasting;
- Phosphoric pickling bath at a ph level ranging from 1.5 to 3;
- Rinsing with demineralised water;
- First powder layer application;
- Kiln firing;
- Application of a final powder layer;
- Kiln roasting of the final powder layer at 180°C (356°F);
- · Cooling.

Protection of cast iron surfaces for bases

The protection of cast iron elements is achieved by the following treatments:

- Surface micro shotblasting;
- · Mono-component dip galvanizing followed by:

Wilting > Drying > Cooling;

• Epoxy micaceous primer application followed by:

Wilting > Drying > Cooling;

• Acrylic enamel application followed by:

Wilting > Drying > Cooling;

• Packing at least after 24-hour-drying at room temperature.

Protection of die-cast aluminium surfaces for lighting fixtures, tops, collars, brackets and pastorals

Lighting fixtures, brackets, pastoral, and die-cast accessories undergo a cycle of powder painting which creates a barrier against the corrosion of metal parts. Moreover this barrier makes the finished product comply with design specifications in terms of surface roughness, color and reflectance.

The cycle consists of the following steps:

- Micro sandblasting;
- Hot pickling bath in a zinc-based phosphodegreasing solution;
- Specific process for the preparation of surfaces before painting;
- · Washing with water;
- Rinsing with demineralised water and subsequent drying;
- First bowder layer application followed by kiln baking at 180°C (356°F);
- \bullet Final powder layer application using a High Durability product and final kiln roasting at 180°C (356°F).



rev. 2023.09

Salt spray test

The top quality of such treatments is confirmed by salt spray tests performed in accordance with standard ISO 9227:2017 Neutral Salt Spray test (NSS).

The test was carried out for 8.000 hours at 35°C (95°F) and demostrated through the report test released.



GMR ENLIGHTS s.r.l

Legal headquarters: Strada Provinciale Specchia - Alessano, 68 • 73040 (LE)

> Administrative and operational headquarters: Via Grande n°226 • 47032 Bertinoro (FC)

> > T+39 0543 462611 F+39 0543 449111

sales@gmrenlights.com www.gmrenlights.com