

VESTAAsmall

Technical data



rev. 2022.02

ACCESSIBILITY

OPTICAL TECHNOLOGY

Timeless

Tool-free openable fixture. Replaceable internal components without the need of tools.




Glassed

Refracting optical system consist of singlechip LED, PMMA lenses with 30 years of warranty against UV and yellowing by aging, aluminium reflector having a purity of 99,7% and extra clear tempered glass.







Scale: 1:10

Max. weight

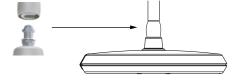
6 Kg

Lateral: 0,02 m² |Plan: 0,16 m²

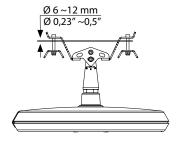
FIXING TYPE



Suspended Standard: fast connection On request: ø3/4" Gas







STANDARD

EN 60598-1, EN 60598-2-3, EN 62471, EN 55015, EN 61547, EN 61000-3-2, EN 61000-3-3

CONFORMITY | PROTECTION

Conformity



Insulation classes



ISO 9227

Salt spray test



Protection classes





Vibration test passed

IEC 60068-2-6



Photobiological safety



Classe 0 Exempt group IEC/TR62471

PLUS













LIGHTING FIXTURE FEATURES

General features

220-240V | 50/60Hz | tolerance +/-10% Power source: Current supply: 350 mA | 525 mA | 700 mA | 1050 mA $(P_{max} = 106W)$ Power Factor | THD: ≥0.95 | <10 % (At full load) > 100.000 h | L90B10 | @ LED 700mA Expected life (Ta=25°): Operational temperature (Ta): T_{min} = -40°C $T_{max} = +55^{\circ}C |700 \text{ mA}$ +50°C |1050 mA

Storage temperature: -40°C/+80°C

Main surge immunity up to 10kV Overcharge protection: Disconnector: Optional

Standard functions: Current fixed |Virtual midnight |CLO

Materials

Die cast aluminium | EN1706 Lighting fixture: Optical system: Optics in PMMA Aluminium reflector, 99.7% oxidised and polished purity Screen: Screen-printed ultraclear tempered glass | Th. 4mm Gaskets: Removable silicon Cable gland: Polyamide PA66 | PG16 | Ø 14mm MAX | IP 66 Screws and bolts: AISI 304 stainless steel Fixture color: GMR light Others on request Silkscreen color: **RAL 9005**

LED FEATURES

LED data 4.000 K - 700mA: 340 lm/LED | 180 lm/W | 25°C [Tj] | \leq 3 step MacAdam Color temperature: 3.000 K | 4.000 K | 5.700 K| CRI ≥ 70

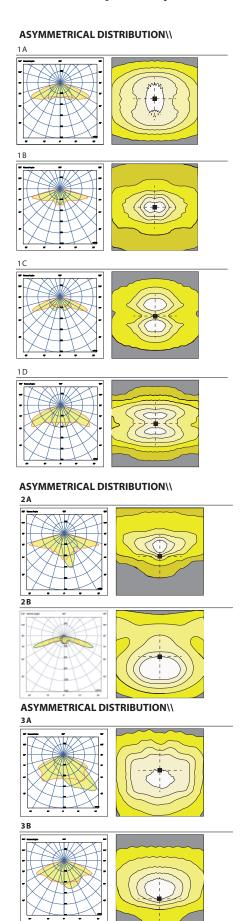
OPTIONAL

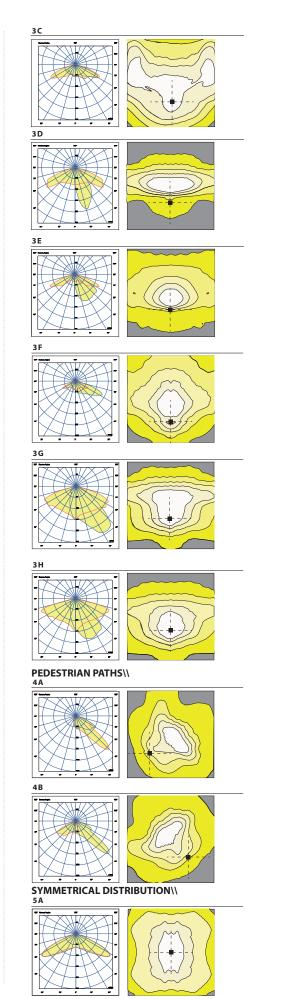
SPD with warning LED CLASS 1 | CLASS 2 12kV/kA Additional surge protector device: 0,5 m power cable with 2-3 or 4-5 core connector **Electrical equipment:** Disconnector and cable clamp | cross section 1.5mm² ÷ 4mm² **Optional functions:** DALI-DALI2 | DALI SENSOR | Presence sensor Connectors and sockets: NM (Nema Socket) | LM (Lumawise Zhaga Socket) Zhaga STD remote control | Zhaga GPS remote control

Available optical system



rev. 2022.02





GMR ENLIGHTS

Photometric data | LED modules nominal data

rev. 2022.02

The LED modules nominal data refers only to the LED light sources in a standard version, with 4000 K color temperature, color rendering index CRI 70 min. and a junction temperature tj of 25°C. The LED nominal data are extrapolated from the manufacturer documentations.

LED code		(•) I [mA]	Luminous flux [lm]	Power LED [W]	Efficiency [lm/W]
GL02		350	1664	9,4	178
		525	2375	13,2	180
		700	3020	16,6	182
		1050	4206	25,7	164
GL04		350	3328	16,2	206
	<u> </u>	525	4671	24,4	192
		700	5927	33,4	178
		1050	8015	48,6	165
GL06		350	4946	23,9	207
		525	7020	36,9	190
	- I	700	8822	49,5	178
		1050	12102	74,6	162
GL08		350	6472	31,6	205
		525	9183	48,2	191
	_	700	11650	66,0	177
		1050	15744	97,5	161



Photometric data | Lighting fixture measured data

rev. 2022.02

The lighting fixture measured data refers to GMR ENLIGHTS products in a standard version, with 4000 K color temperature, optica type 3B and an ambient temperature ta of 25 °C.

GMR ENLIGHTS offers the possibility of driving the device with custom currents (•).

Feature availability is subject to configurations. To obtain luminous fluxes and efficiencies of the lighting fixture in case of optic type and/or color temperature and/or color rendering index different from the standard use the conversion factors shown in the tables.

Order code: VAS_GLxx		(•) I [mA]	Luminous flux [lm]	Power LED [W]	Efficiency [lm/W]	
GL02	Only for 5A optic	350	1464	11,0	133	
		525	2090	15,5	135	
		700	2658	19,5	136	
		1050	3701	29,5	125	
GL04	Only for 5A optic	350	2929	19,0	154	
		525	4110	28,0	147	
		700	5216	37,5	139	
		1050	7053	54,0	131	
GL06		350	4352	27,5	158	
		525	6177	41,0	151	
		700	7764	55,0	141	
		1050	10650	82,0	130	
GL08		350	5695	35,5	160	
		525	8081	53,5	151	
		700	10252	72,5	141	
		1050	13855	106,0	131	

OPTIC CONVERSION FACTOR LUMINOUS FLUX		1	Tk CONVERSION FACTOR LUMINOUS FLUX			CRI CONVERSION FACTOR LUMINOUS FLUX	
Optic type	Flux multiplier	ī	'k [K]	Flux multiplier		CRI (color render index)	Flux multiplier
1A 11C	1	- - -	3.000	0,94	-	70	1,00
1B 1C 1D 2A	A 2B 0,99		5.700	1,01	_	80	0,93
3A 3C 3D 3E 3F	3G 3H 0,99				-		
4A 4B	0,98						
5A 11D	1,01						
11A 11B	1,00	-		^(*) See pag: A	vailable optical s	system, to check the op	tic type availability.

^(**) See pag: Technical data, to check the colour temperature availability.



Functions

Standard functionality

Fixed current

During production, the light fixture is pre-set with a fixed current amongst the standard settings that appear in the tables on page 3. Upon customer's request, it is also possible to set a specific current (custom setting).

Virtual Midnight | Automatic dimming

The driver is programmed to automatically dim the light output according to the time. As required by regulations, the maximum output is set during initial hours and towards the end of the light fixture's operating time interval. During these hours there is statistically more traffic. The light output is then dimmed during the central hours of the operating time interval. This management is achievable through a self-learning process of the device, that establishes the centre point of the time interval. This moment is called "virtual midnight" and it is the point that the dimming profile refers to in order to know when to reduce the light output. We can manage up to 8hrs of programming that evolve around the virtual midnight and up to 5 steps of dimming. This way the light output will adjust automatically, adapting throughout the year to the duration of the nighttime, by referring to the pre-set parameters based on the centre point of the operating time interval.

CLO Constant Lumen Outpu

LEDs over time are inevitably subject to performance depreciation. This light reduction may be compensated by gradually increasing the LED's current during its lifespan, this corresponds to a gradual increase of lumen output proportional to the amount that is naturally depreciated.

On request functionality

DALI - DALI2 Control and monitoring system

On request, the fixture can be fitted with a DALI2 communication interface. This protocol allows it to be monitored and controlled remotely through use of Dali control buses.

DALI SENSOR (D4i)

On request, the fixture can be equipped with a D4i certified power supply. This is the ideal solution for wireless sensors and/or controls. This system was developed to integrate various systems to address smart city requirements. Included is DALI2 protocol + auxiliary power (AUX) to supply power to devices and sensors. This system is usually required when using a Zhaga Lumawise socket.

LINESWITCH

This functionality by using an extra wire within the streetlight's power line, allows to dimmer to a pre-set level. For example, a centralised timer can change this value from 100% to 50%, and vice versa.

AMPDIM

This feature allows dimming using the power line controlled by an upstream flow regulator. For this feature, the flow controller must use amplitude modulation (AM).

NEMA | Nema Socket (7 PIN)

The Nema Socket is a 7 PIN connector/socket with IP66 rating, that is fitted on the fixture to make it interfaceable with various ANSI C136 compliant devices and remote-control gear.

These devices can be installed during or after installation of the light fixtures. The NEMA socket can provide power interruption and is interfaceable with DALI buses and/or 1-10V dimming. It is compatible with point-to-point node connection, and twilight sensors ect.

ZHAGA Lumawise Zhaga Socket (4 PIN)

The Lumawise Zhaga socket is a small and compact 4 Pin connector/socket, that is fits ideally with the design of GMR ENLIGHTS fixtures. With ZHAGA Lumawise sockets it is possible install the devices, sensors, ZHAGA remote controls during or after installation of the light fixtures. This socket is usually required in conjunction with the DALI Sensor feature, which involves a DALI2/D4i communication protocol in addition to 12/24V auxiliary port to supply power to the sensors. It is compatible with point-to-point wireless control solutions and SMART CITY applications to control and monitor the public lighting infrastructure.

REMOTE CONTROL ZHAGA STD

The device is installed on the lighting body equipped with D4I driver, via a prepared zhaga socket.

The remote control works at 2.4GHz frequencies, and communicates in a secure mesh network thanks to 256bit data encryption. Thanks to the better positioning of the antenna, the node allows you to cover large distances and overcome obstacles. Equipped with lux meter and accelerometer, it can work both stand-alone and within the dedicated communication infrastructure. The device implements energy saving policies that bring the average consumption to 0.19W. In the smartcity application, the node allows you to interact with the street lighting network, dimming the lighting fixtures as needed and based on traffic and weather conditions, bringing significant economic advantages to the system in terms of energy savings. The node also allows monitoring and diagnostics of the public lighting network, from a single area, to the country up to an entire city or region.

The knot has a diameter of 80mm and a height of 59mm. IK09, IP66.

ZHAGA GPS REMOTE CONTROL

In addition to the functionality expressed for the STD version, this version also includes a GPS.

Thanks to GPS, the system can count on an astronomical clock as well as all the functions related to the exact positioning of the lighting body. Especially in the installation and commissioning phase, having the information relating to the positioning available simplifies and significantly speeds up the start-up of the system.

PRESENCE SENSOR

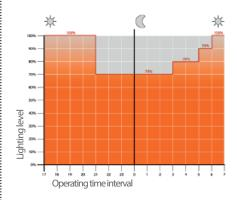
The product can be equipped with a presence sensor type zhaga book 18 in the lower part of the luminaire. In this case the lighting body is provided with Zhaga socket and Driver D4I. It is very important to carefully evaluate the installation context (height and underlying area) according to the sensing diagram of the device.

Third-party remote contro

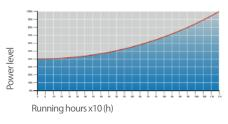
GMR ENLIGHTS fixtures are compatible with most third-party remote controls, powerline communication systems, wired systems (buses) and wireless systems.

Example of 4-step adjustment with virtual midnight


rev. 2022.02



CLO Light Flow Compensation



7 Pin Nema Socket 7 (A) and IP66 shorting cap (B)



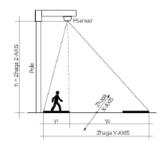
4 Pin Lumawise Zhaga Socket (C) and IP66 cap (D)



Installation example of Lumawise Zhaga



Installation example of presence sensor





GMR ENLIGHTS works with cast iron, steel and aluminum. The materials are selected and processed to maximize performance and quality.

Protection of galvanized steel surfaces for poles

The protection of galvanized steel elements is achieved by following steps:

- · Micro sandblasting;
- First epoxy layer application followed by:

Wilting > Drying > Cooling;

Acrylic glaze layer application followed by:

Wilting > Drying > Cooling;

• Packing at least after 24-hour-drying at room temperature.

Protection of galvanized steel surfaces for brackets and pastorals

The protection of the galvanized steel elements is achieved thanks to:

- Micro sandblasting:
- Phosphoric pickling bath at a ph level ranging from 1.5 to 3;
- Rinsing with demineralised water;
- First powder layer application;
- Kiln firing;
- Application of a final powder layer;
- Kiln roasting of the final powder layer at 180°C (356°F);
- · Cooling.

Protection of cast iron surfaces for bases

The protection of cast iron elements is achieved by the following treatments:

- Surface micro shotblasting;
- Mono-component dip galvanizing followed by:

Wilting > Drying > Cooling;

• Epoxy micaceous primer application followed by:

Wilting > Drying > Cooling;

• Acrylic enamel application followed by:

Wilting > Drying > Cooling;

• Packing at least after 24-hour-drying at room temperature.

Protection of die-cast aluminium surfaces for lighting fixtures, tops, collars, brackets and pastorals

Lighting fixtures, brackets, pastoral, and die-cast accessories undergo a cycle of powder painting which creates a barrier against the corrosion of metal parts. Moreover this barrier makes the finished product comply with design specifications in terms of surface roughness, color and reflectance.

The cycle consists of the following steps:

- Micro sandblasting;
- Hot pickling bath in a zinc-based phosphodegreasing solution;
- Specific process for the preparation of surfaces before painting;
- · Washing with water;
- Rinsing with demineralised water and subsequent drying;
- First bowder layer application followed by kiln baking at 180°C (356°F);
- Final powder layer application using a High Durability product and final kiln roasting at 180°C (356°F).



rev. 2022.02

Salt spray test

The top quality of such treatments is confirmed by salt spray tests performed in accordance with standard ISO 9227:2017 Neutral Salt Spray test (NSS).

The test was carried out for 8.000 hours at 35°C (95°F) and demostrated through the report test released.



GMR ENLIGHTS s.r.l

Legal headquarters: Strada Provinciale Specchia - Alessano, 68 • 73040 (LE)

Administrative and operational headquarters: Via Grande n°226 • 47032 Bertinoro (FC)

T+39 0543 462611 F+39 0543 449111

sales@gmrenlights.com www.gmrenlights.com